

SFP+ SONET/SDH Single Fiber 20 km transceiver | Cisco Compatible 10G LR SONET OC-192 / STM Designed for OEM networks such as Cisco, HP, Juniper, Brocade, Alcatel etc.

#### **Datasheet**

# **SONET/SDH SFP+ Optical Transceiver Product Features**

- Exclusive Japanese OSAs for Ultimate Reliability
- SONET OC-192 / STM-64 w/ CDR 12dB SONET/SDH SFP+
- 20 km LR SONET/SDH SFP+ for SMF @ 10Gbps
- 1330Tx-1270Rx DFB+PIN Laser 20 km SONET/SDH SFP+
- 0°C 70°C Temperature Extended/Industrial Available
- 2-Wire Interface Digital Diagnostic Monitoring (SFF-8724)
- Hot-swappable for SONET/SDH SFP+ LC ports
- Extended 2 Years Warranty
- Tested and Certified in Brand Specific Networks and Target
  Applications
- Assembled Using Highest Quality Raw Components
- Compliant with SFF-8431, SFF-8432 & ROHS

#### PSPS-81DB33K020



#### • SONET OC-192 / SDH STM-64

- OTN ITU-T G.709
- 10GBASE-LR @ 10.31Gbps
- 10GbE & 10Gb/s FC w/FEC

# Applications

## **Description**

Platinum OEM Series PSPS-81DB33K020 is a Cisco Compatible Single Fiber BiDirectional SONET OC-192 / STM-64 w/ CDR SONET/SDH SFP+ with CDR, FEC & OTN G.709 transceiver designed for long distance optical communications up to 20 km with signaling rates up to 10Gbps.

OptoSpan Platinum OEM Series 10Gbps Single Fiber BiDirectional (BiDi) optical transceivers have undergone rigorous qualification and certification testing to provide End-to-End Compatibility using switching equipment from CISCO, BROCADE, JUNIPER, ALCATEL, HP (select models), NORTEL, EMC, QLOGIC and other OEMs.

All OptoSpan Platinum OEM Series long-reach SONET/SDH SFP+ s are ROHS compliant, allow for real-time diagnostic monitoring as per SFF-8472 and designed to meet Multi-Source Agreement (MSA) standards for Single Fiber BiDirectional (BiDi) transceivers with LC interface.

### Optical Budget Calculation for 20 km Platinum OEM SONET/SDH SFP+ Optical Transceiver

PSPS-81DB33K020	Distance: 20 km				Fiber: 1330Tx-1270Rx	
	Tx Min dBm	Tx Max dBm	Rx Min dBm	Rx Max dBm	Link Attenuation dB	Power Budget dB
Product Specifications	-2	3	-14	0.5		
Optical Calculation Results			-12	-7	10	12



# SFP+ SONET/SDH Single Fiber 20 km transceiver | Cisco Compatible 10G LR SONET OC-192 / STM General Specifications

Parameter	Unit	Min.	Тур.	Max	
Absolute Maximum Ratings					
Maximum Supply Voltage	V	-0.5		3.6	
Storage Temperature	оС	-40		+85	
Case Operating Temperature	οС	0		+70	
Recommended Operating Condition					
Supply Voltage	V	3.15	3.3	3.45	
Supply Current	mA			430	
Data Rate	Gbps		9.95/10.31		

## **Electrical Characteristics**

Parameter	Unit	Min.	Тур.	Max
Transmitter				
Differential Input Voltage Swing	m∨pp	150		1200
Input Differential Impedance	ohm	85	100	115
Transmit Disable Voltage - High	V	2		Vcc+0.3
Transmit Disable Voltage - Low	V	0		0.8
Transmit Fault Voltage - High	V	2		Vcc+0.3
Transmit Fault Voltage - Low	V	0		0.5
Receiver				
Differential Output Voltage Swing	m∨pp	350		700
Differential Output Impedance	ohms	85	100	115
LOS Output Voltage - High	V	2		Vcc+0.3
LOS Output Voltage - Low	V	0		0.8



SFP+ SONET/SDH Single Fiber 20 km transceiver | Cisco Compatible 10G LR SONET OC-192 / STM

## **Optical Characteristics**

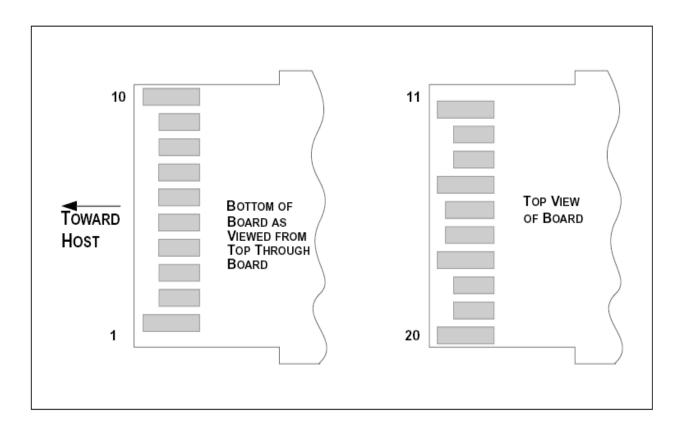
Parameter	Unit	Min.	Тур.	Max	
	Transmitter				
Output Optical Power	dBm	-2		3	
Optical Extinction Ratio	dB	3.5			
Optical Wavelength	nm	1320	1330	1340	
Spectral Width	nm			1	
Side Mode Suppression Ratio	dB	30			
Receiver					
Optical Center Wavelength	nm	1260		1280	
Receiver Sensitivity @	dBm	-14		0.5	
LOS DE-Assert	dBm			-18	
LOS Assert	dBm	-30			

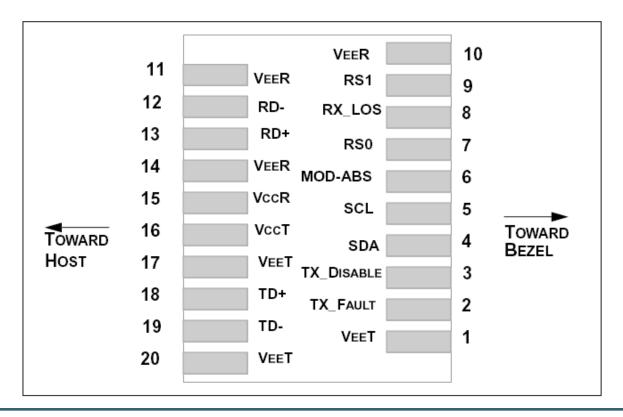
## **Laser Safety**

This is a class 1 Laser Product according to IEC 60825-1:1993:+A1:1997+A2:2001. This product complies with 21 CFR 1040.10 and 1040 except for deviations pursuant to Laser Notice No. 50, dated July 26, 2001.



SFP+ SONET/SDH Single Fiber 20 km transceiver | Cisco Compatible 10G LR SONET OC-192 / STM PIN Layout





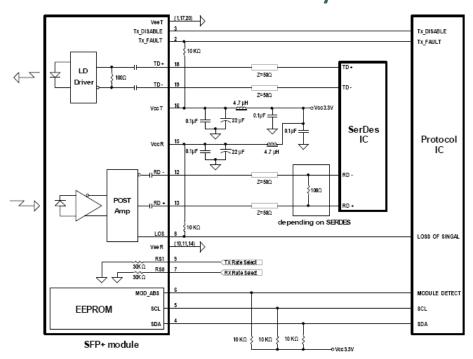


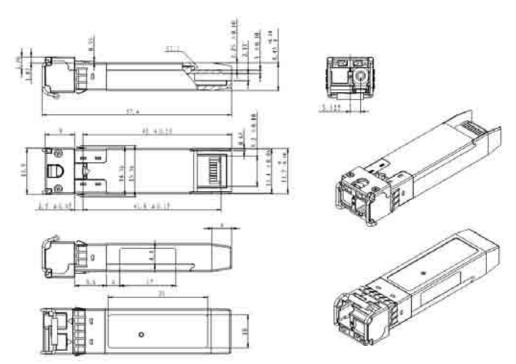
SFP+ SONET/SDH Single Fiber 20 km transceiver | Cisco Compatible 10G LR SONET OC-192 / STM PIN Functions

Pin#	Name - Description
1	Transmitter Ground
2	Transmitter Fault Indication
3	Transmitter Disable
4	Module Definition 2
5	Module Definition 1
6	Module Definition 0
7	RX Rate Select (LVTTL).
8	Loss of Signal
9	TX Rate Select (LVTTL).
10	Receiver Ground
11	Receiver Ground
12	Inv. Received Data Out
13	Received Data Out
14	Receiver Ground
15	Receiver Power
16	Transmitter Power
17	Transmitter Ground
18	Transmit Data In
19	Inv. Transmit Data In
20	Transmitter Ground
21	
22	
23	
24	
25	
26	
27	
28	
29	
30	



# SFP+ SONET/SDH Single Fiber 20 km transceiver | Cisco Compatible 10G LR SONET OC-192 / STM Mechanical Layouts





OptoSpan reserves the right to make changes or to discontinue any optical product or service without any notice. Applications and features described herein are for illustrative purposes only. OptoSpan makes no representation of warranty that such applications or features will be suitable for any specific use or compatibility without further testing or modifications. Not responsible for typographical errors.