

SFP 300m transceiver | 2G SX SONET OC-48 / STM-16

Datasheet

SFP Optical Transceiver

Product Features

- SONET OC-48 / STM-16 9dB SFP
- 300m SX SFP for MMF @ 2.67Gbps Multirate
- 850nm VCSEL Laser 300m SFP
- 0°C 70°C Temperature Extended/Industrial Available
- 2-Wire Interface Digital Diagnostic Monitoring (SFF-8724)
- Hot-swappable for SFP_LC ports
- OptoSpan 1 year standard warranty
- Use with Finisar, Avago, JDSU & networks not requiring OEM compatibility
- SFP MSA / IEEE Std 802.3
- RoHS compliant
- Applications * For OEM Compatibility, use Platinum Series Part# PSFP-MR2T85M300

Description

OptoSpan SFP-MR2-M300T85 is a Duplex SONET OC-48 / STM-16 SFP transceiver designed for long distance optical communications up to 300m with signaling rates up to 2.67Gbps.

OptoSpan 2Gb Standard optical transceivers are compatible with many brands such as Finisar, Avago, JDSU and network environments that do not require any special compatibility. For networks that require special OEM compatibility, such as CISCO, BROCADE, JUNIPER, ALCATEL, HP, NORTEL, EMC, QLOGIC and other OEMs, consider OptoSpan Platinum OEM Series transceiver model# PSFP-MR2T85M300.

All OptoSpan long-reach SFP s are ROHS compliant, allow for real-time diagnostic monitoring as per SFF-8472 and designed to meet Multi-Source Agreement (MSA) standards for Duplex transceivers with LC interface.

SFP-MR2-M300T85	Distance: 300m				Fiber: 850nm MMF	
	Tx Min dBm	Tx Max dBm	Rx Min dBm	Rx Max dBm	Link Attenuation dB	Power Budget dB
Product Specifications	-9	-3	-18	-3		
Optical Calculation Results			-10.9	-4.99	1.9	9

Optical Budget Calculation for 300m SFP Optical Transceiver



SFP-MR2-M300T85

- 1.25Gbps Gigabit Ethernet
- Fibre Channel 2x
- Fibre Channel 1x
- Other Optical Links

Optospan

SFP 300m transceiver | 2G SX SONET OC-48 / STM-16 General Specifications

Parameter	Unit	Min.	Тур.	Мах
Absolute Maximum Ratings				
Maximum Supply Voltage	V	-0.5		3.6
Storage Temperature	°C	-40		+85
Case Operating Temperature	°C	0		+70
Recommended Operating Condition				
Supply Voltage	V	3.15	3.3	3.45
Supply Current	mA			300
Data Rate	Gbps	1.063		2.125

Electrical Characteristics

Parameter	Unit	Min.	Тур.	Max
Transmitter				
Differential Input Voltage Swing	mVpp	400		1600
Input Differential Impedance	ohm	85	100	115
Transmit Disable Voltage - High	V	2		Vcc
Transmit Disable Voltage - Low	V	0		0.8
Transmit Fault Voltage - High	V	2		Vcc+0.3
Transmit Fault Voltage - Low	V	0		0.8
Receiver				
Differential Output Voltage Swing	mVpp	400	800	1200
Differential Output Impedance	ohms	85	100	115
LOS Output Voltage - High	V	2		Vcc+0.3
LOS Output Voltage - Low	V	0		0.8



SFP 300m transceiver | 2G SX SONET OC-48 / STM-16

Optical Characteristics

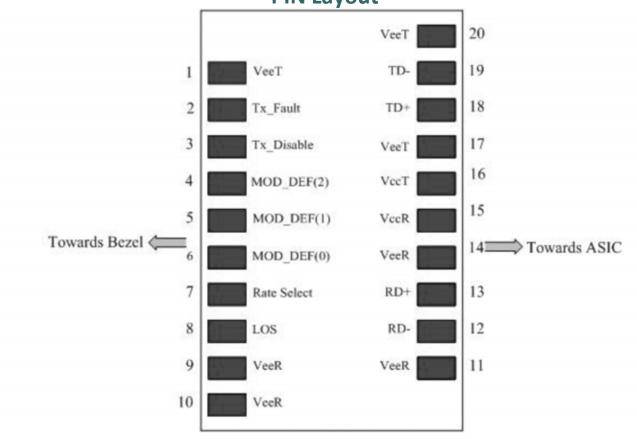
Parameter	Unit	Min.	Тур.	Мах
	Transmitt	er		
Output Optical Power	dBm	-9		-3
Optical Extinction Ratio	dB	9		
Optical Wavelength	nm	830	850	860
Spectral Width	nm			.85
Side Mode Suppression Ratio	dB			
	Receive	r		
Optical Center Wavelength	nm	760		860
Receiver Sensitivity @	dBm	-18		-3
LOS DE-Assert	dBm			-19
LOS Assert	dBm	-30		

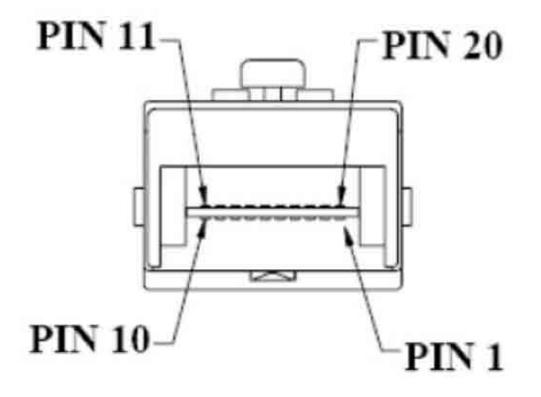
Laser Safety

This is a class 1 Laser Product according to IEC 60825-1:1993:+A1:1997+A2:2001. This product complies with 21 CFR 1040.10 and 1040 except for deviations pursuant to Laser Notice No. 50, dated July 26, 2001.

Optospan

SFP 300m transceiver | 2G SX SONET OC-48 / STM-16 PIN Layout





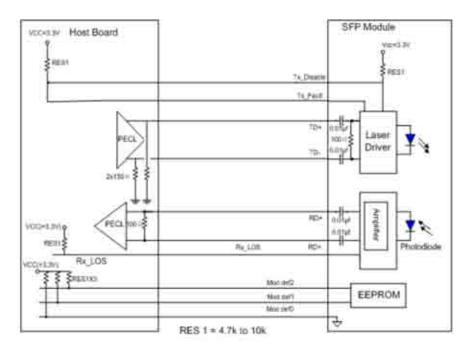
Optospan

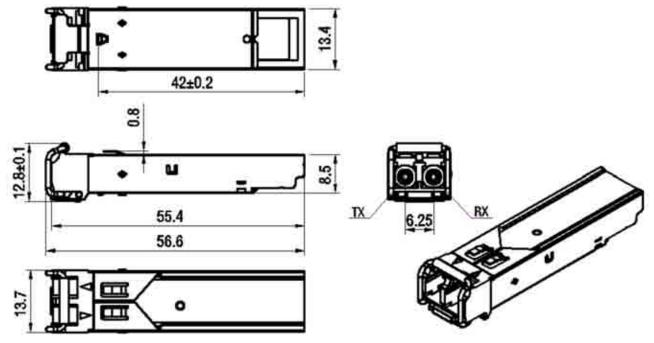
SFP 300m transceiver | 2G SX SONET OC-48 / STM-16 PIN Functions

Pin #	Name - Description
1	Transmitter Ground
2	Transmitter Fault Indication
3	Transmitter Disable
4	Module Definition 2
5	Module Definition 1
6	Module Definition 0
7	Not Connect
8	Loss of Signal
9	Receiver Ground
10	Receiver Ground
11	Receiver Ground
12	Inv. Received Data Out
13	Received Data Out
14	Receiver Ground
15	Receiver Power
16	Transmitter Power
17	Transmitter Ground
18	Transmit Data In
19	Inv. Transmit Data In
20	Transmitter Ground
21	
22	
23	
24	
25	
26	
27	
28	
29	
30	



SFP 300m transceiver | 2G SX SONET OC-48 / STM-16 Mechanical Layouts





OptoSpan reserves the right to make changes or to discontinue any optical product or service without any notice. Applications and features described herein are for illustrative purposes only. OptoSpan makes no representation of warranty that such applications or features will be suitable for any specific use or compatibility without further testing or modifications. Not responsible for typographical errors.